



# **CR6D** 600mm Four Burner Gas Range Static Oven



### Also Available



#### OVERALL CONSTRUCTION

Cooktop

- Cast iron open burner heads with vitreous enamelled cast iron caps
- Vitreous enamelled potstands
- Vitreous enamelled control panel
- Stainless steel front, sides and splashback
- Stainless steel spill tray
- Oven
- Vitreous enamelled oven liner
- GN 1/1 capacity with 4 position racking
- Supplied with one chrome plated oven rack
- Vitreous enamelled oven spill tray
- Stainless steel door and sides
- 63mm dia. stainless steel adjustable legs to front and two rollers at rear

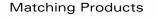
- 600mm wide
- 4 open burners
- 22MJ open burner rating
- Flame failure standard on open burners
- Optional pilot and flame failure on open burners
- Cast iron burners and vitreous enamel potstands
- High crown static oven
- 1/1 GN pan capacity
- Manual pilot ignition
- Side hinged door
- Vitreous enameled oven liner
- Adjustable front feet and rear rollers
- Stainless steel finish
- Fully modular

### CONTROLS

- Cooktop
- Large easy use control knobs
- Variable high to low controls to open burners
- Flame failure standard on open burners
- Optional pilot and flame failure on open burners
  Oven
- 100-310°C thermostatic oven control
- Piezo ignition to oven pilot burner with flame failure

#### CLEANING AND SERVICING

- Easy clean stainless steel exterior
- Vitreous enamelled potstands and burner caps
- Lift off open burner caps and removable burners
- Removable spill trays
- Access to all parts from front of unit









GAS

ENTRY

655

100

19

Ë,

525

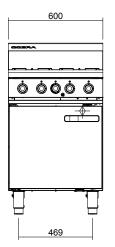
## **CR6D** 600mm Four Burner Gas Range Static Oven

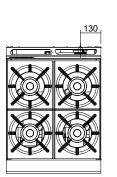
800

1085

915

150





#### CR6D

#### **SPECIFICATIONS**

Burners Open Burners: 22MJ/hr, 6.1kW each Oven; 24MJ/hr, 6.7kW Gas power (gross) CR6D 112MJ/hr, 31.1kW Oven dimensions Width 460mm Depth 615mm Height 365mm Rack size 450mm x 590mm Rack positions 4 Gas connection R 3/4 (BSP) male 130mm from RH side, 20mm from rear, and 655mm from floor

Dimensions Width 600mm Depth 800mm Height 915mm Incl. splashback 1085mm Nett weight 99kg Packing data 0.85m3, 130kg Width 710mm Depth 955mm Height1250mm Gas types Available in Natural gas and LP gas, please specify when ordering Other gas types on request



an Ali Group Company



moffat.com.au moffat.co.nz

Australia moffat.com.au

Moffat Pty Limited

Victoria/Tasmania 740 Springvale Road Mulgrave, Victoria 3170 Telephone +613-9518 3888 Facsimile +613-9518 3833 vsales@moffat.com.au

New South Wales Telephone +612-8833 4111 nswsales@moffat.com.au

South Australia Telephone +613-9518 3888 vsales@moffat.com.au

Queensland Telephone +617-3630 8600 qldsales@moffat.com.au

Western Australia Telephone +618-9413 2400 wasales@moffat.com.au

New Zealand moffat.co.nz

Moffat Limited

Rolleston 45 Illinois Drive Izone Business Hub Rolleston 7675 Telephone +64 3-983 6600 Facsimile +64 3-983 6660 sales@moffat.co.nz Auckland

Telephone +64 9-574 3150 sales@moffat.co.nz





ISO9001 Quality Management Standard

Designed and manufactured by

ISO9001

All Cobra products are designed and manufactured by Moffat using the internationally recognised ISO9001 quality management system, covering design, manufacture and final inspection, ensuring consistent high quality at all times.

In line with policy to continually develop and improve its products, Moffat Limited reserves the right to change specifications and design without notice.

© Copyright Moffat Ltd AN.C.01.19 / 1598