

# 800 SERIES RANGES ELECTRIC

#### **KEY FEATURES**

- High performance 2.8kw open radiant elements or easy to clean 2kw solid hot plates available for all models.
- Stainless steel fascia and sides, spill zone and drip trays for ease of cleaning.
- Flexible, modular cook top design enables many combinations of elements and griddle.
- Static, fan forced or convection oven options in gastronorm compatible sizes: 490, 690 and 990mm wide.
- Ovens are fully insulated vitreous enamel for even heat and easy cleaning.
- Heavy duty welded steel body for rigidity and durability.
- 12 months parts & labour warranty.
- 10 year parts availability guarantee.
- Australian born & bred.

#### MODELS

PE-4S-20 and PE-4R-20 + oven & griddle options

PE-4S-28 and PE-4R-28 + oven & griddle options

PE-6S-28 and PE-6R-28 + oven & griddle options

PE-8S-40 and PE-8R-40 + oven & griddle options







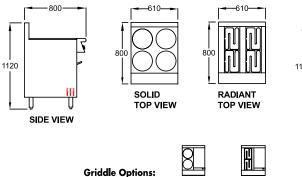


# 1800 013 123

goldsteineswood.com.au



# PE-4-20S / PE-4-20R

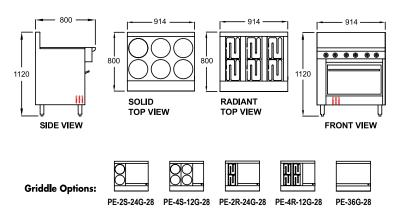




FRONT VIEW

MODEL: PE-4-205 / PE-4-20R Specifications:	
Dimensions (WxDxH):	610 x 800 x 1120 mm
Working Height:	914 mm
Solid Plates:	Up to 4 + Griddle options
Radiant Plates:	Up to 4 + Griddle options
Electric Connection:	3 phase, 415V + N + E
Rating:	14 kW / 17 kW
Weight:	129 kg
Packed:	0.5 m <sup>3</sup>

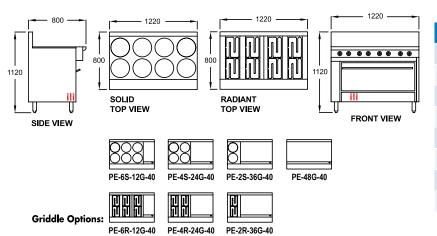
#### PE-6S-28 / PE-6R-28



PE-2S-12G-20

PE-2R-12G-20

## PE-8S-40 / PE-8R-40



MODEL: PE-6-285 / PE-6-28R Specifications:		
Dimensions (WxDxH):	914 x 800 x 1120 mm	
Working Height:	914 mm	
Solid Plates:	Up to 6 + Griddle options	
Radiant Plates:	Up to 6 + Griddle options	
Electric Connection:	3 phase, 415V + N + E	
Rating:	Up to 25 kW	
Weight:	281 kg	
Packed:	0.8 m <sup>3</sup>	

MODEL: PE-8-40S / PE-8-40R Specifications:		
Dimensions (WxDxH):	1220 x 800 x 1120 mm	
Working Height:	914 mm	
Solid Plates:	Up to 8 + Griddle options	
Radiant Plates:	Up to 8 + Griddle options	
Electric Connection:	3 phase, 415V + N + E	
Rating:	Up to 33 kW	
Weight:	Up to 300 kg	
Packed:	1.1 m <sup>3</sup>	

H 415V, 3 PHASE POWER

serving those who serve the best for

Goldstein Eswood continually works on improving our products, so dimensions may change without notice. For any construction critical dimensions please check with us.

## **GOLDSTEIN ESWOOD**

211 - 217 Woodpark Rd SMITHFIELD NSW 2164 T: 1800 013 123 F: 02 96045420 E: sales@goldsteineswood.com.au

goldsteineswood.com.au

1911 - 2011

DEC2900 2 NOVEMBER 200

Quality

Head Office